#### **GEBERIT**

# First Info Sales 2024

Christian Buhl, CEO Tobias Knechtle, CFO January 16, 2025

# Agenda

• Q4 2024

- FY 2024
- Operations footprint



SLIDE 2 FIRST INFO SALES 2024 JANUARY 16, 2025



# Net sales Q4 2024 – By region

CHF million	Net sales	Variance to PY	
		% CHF	% c.a.
Geberit Group	685	-1.3%	+0.7%
Central Europe			
- Germany	180	+0.7%	+2.8%
<ul> <li>Switzerland</li> </ul>	77	+0.9%	+1.0%
– Benelux	65	+2.7%	+4.8%
- Italy	55	+3.9%	+6.2%
– Austria	38	-2.1%	-0.1%
Western Europe <sup>1</sup>	67	-7.3%	-6.8%
Northern Europe	64	-5.8%	<b>-</b> 3.8% <sup>2</sup>
Eastern Europe	59	-4.4%	-1.1%
Middle East / Africa	30	+2.4%	+9.9%
Far East / Pacific	26	-9.9%	-8.6%
America	25	+0.6%	+2.2%

- Net sales growth in local currencies
  - Volume/mix effect: around +1%
  - Price effect: around +0%
- Strong business performance in Central Europe
- Decline in Western Europe driven by France and UK/Ireland
- Growth in Middle East / Africa driven by the UAE
- Decline in Far East / Pacific driven by China, partially offset by India



1 UK/Ireland, France, Iberian Peninsula 2 -2.3% c.a./org.

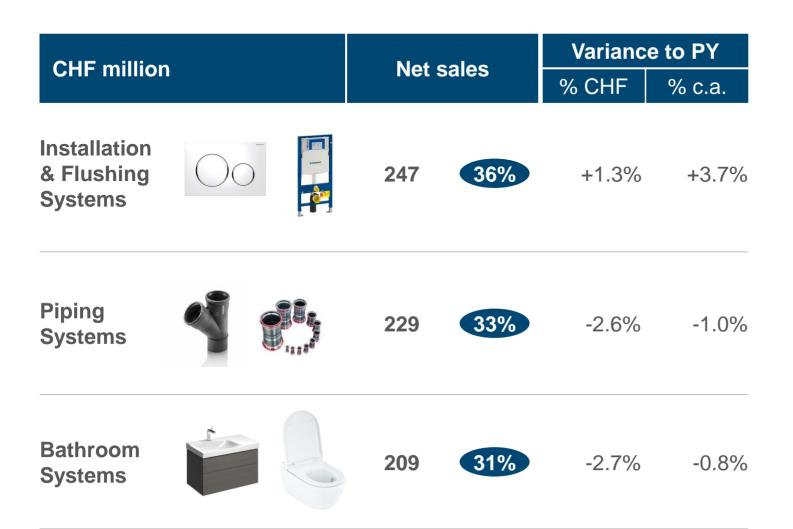


#### Net sales Q4 2024 – By product area

SLIDE 4

**FIRST INFO SALES 2024** 

**JANUARY 16, 2025** 



- Piping Systems affected by higher exposure to new built sector
- Bathroom Systems affected by divestment of Nordic shower business per end of 2023



# Agenda

- Q4 2024
- FY 2024
- Operations footprint



SLIDE 5 FIRST INFO SALES 2024 JANUARY 16, 2025



# Net sales FY 2024 – By region

CHF million N		Variance to PY	
	Net sales	% CHF	% c.a.
Geberit Group	3'085	+0.1%	+2.5%
Central Europe			
- Germany	889	+1.0%	+3.2%
<ul> <li>Switzerland</li> </ul>	328	-0.1%	-0.1%
– Benelux	269	+1.6%	+3.8%
- Italy	256	+4.0%	+6.2%
<ul> <li>Austria</li> </ul>	178	-1.7%	+0.3%
Western Europe <sup>1</sup>	301	-3.8%	-2.6%
Northern Europe	259	-6.4%	-4.2% <sup>2</sup>
Eastern Europe	254	+4.4%	+7.1%
Middle East / Africa	137	+2.0%	+17.1%
Far East / Pacific	110	-2.8%	+0.2%
America	103	+0.8%	+3.0%

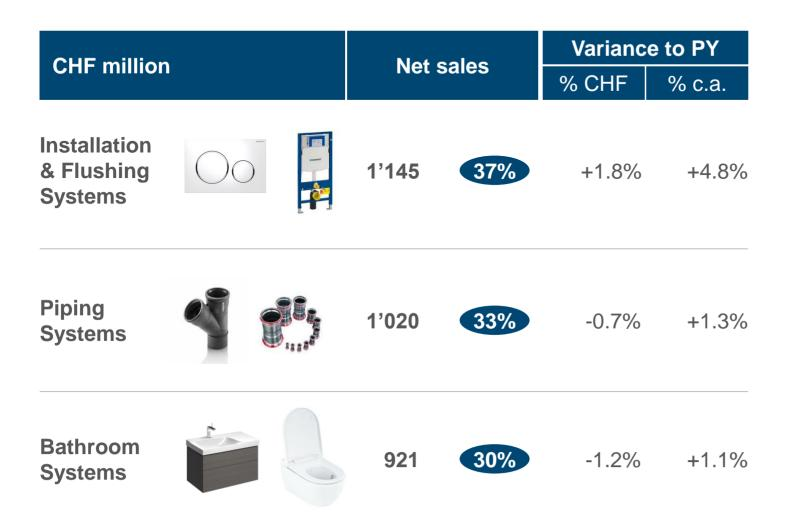
- Net sales growth in local currencies
  - Volume/mix effect: around +2%
  - Price effect: around +0%
- Growth in Europe in strongly declining market due to
  - Stocking effects of wholesalers in H1
  - Strengthening of market position
  - Strong sales with new products
- Growth in Middle East / Africa driven by Gulf
- Far East / Pacific with strong growth in India offset by decline in China



1 UK/Ireland, France, Iberian Peninsula 2 -2.3% c.a./org.



#### Net sales FY 2024 – By product area



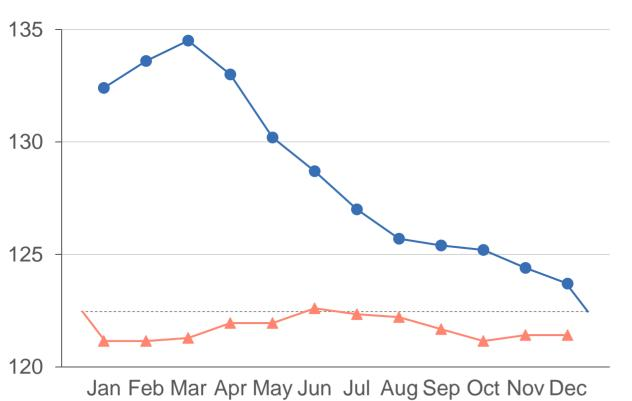
- Net sales increase in local currencies across all product areas
- Installation & Flushing Systems benefitting more from stocking effects vs. other two product areas
- Piping Systems negatively affected by strong decline of new built sector
- Bathroom Systems negatively affected by divestment of Nordic shower business per end of 2023

SLIDE 7 FIRST INFO SALES 2024 JANUARY 16, 2025



# **Direct material prices<sup>1</sup> – Tailwind from lower raw material prices**

**Geberit: Monthly direct material prices**<sup>1</sup> (currency adj.) Index: Jan 2021 = 100



- Direct material prices in FY 2024 -5% vs. FY 2023
- Decreasing direct material prices in Q4 2024
  - -1% vs. Q3 2024
  - -2% vs. Q4 2023
- Expected direct material prices in Q1 2025 on level of Q4 2024



# Agenda

- Q4 2024
- FY 2024
- Operations footprint







#### **Operations footprint update**

- Rationale:
  - Fading need for current plant competences in specialized ceramics network
  - Old infrastructure with restricted growth potential
- Network specialization and process optimizations allow absorption of volume of subscale plant
- Personnel: ~300 employees affected
- Timeline: Closure by end of 2026
- Financial implications:
  - Closure cost estimate: EUR 40 million, thereof EUR 15 million write-off
  - Expected savings: EUR 10 million p.a.
- Additional logistics center Ibbenbüren
- Rationale: Long-term capacity expansion and risk mitigation
- Personnel: >100 employees
- Timeline: Go-live in 2029/30

SLIDE 10 FIRST INFO SALES 2024 JANUARY 16, 2025

GEBERIT

Closure ceramics plant Wesel

#### **Disclaimer**

While Geberit is making great efforts to include accurate and up-to-date information, we make no representations or warranties, expressed or implied, as to the accuracy or completeness of the information provided in this handout and disclaim any liability for the use of it.

The statements in this presentation relating to matters that are not historical facts are forward-looking statements that are not guarantees of future performance and involve risks and uncertainties, including but not limited to: future global economic conditions, foreign exchange rates, regulatory rules, market conditions, the actions of competitors and other factors beyond the control of the company.

All financial information included is unaudited and is prepared under the same recognition and measurement principles applied for the audited annual financial statements.

